RESEARCH ARTICLE

OPEN ACCESS

Secured and Efficient Compressed Data Sensing For Medical Based Body Area Network

Sheetal T.Kadam^[1], Prof. Anushree Kulkarni^[2] Department of E&Tc Engineering^[1], Professor and Head^[2]

Department of E&TC Engineering , Professor and He

Zeal College of Engineering and Research

Pune - India

ABSTRACT

Quick progress in individual healthcare systems based on plantable along with wearable medical policies promise to progress the superiority of analysis as well as treatment for different health situations. Inappropriately, implantable medicinal plans associated with great bulk and command constraint, and single usage prototypes, building it infeasible to basically borrow predictable security results like cryptography. Here is a common structure for safeguarding medical devices based on wireless network monitoring and anomaly recognition. This application is based on a medical security monitor that spys on all the radio-frequency wireless communications to/from medical plans and usage multi-layered anomaly finding to detect possibly hateful matters. Upon finding of a spiteful transaction, earnings suitable reaction, which could sort from passive to active medical device?

Keywords:- Security, Wireless, Anomaly discovery, Medical plans Monitor, Personal healthcare System

I. INTRODUCTION

Now days, medical progresses along with progresses in ultra-low power computing and Sensing skills have directed to an blast in IWMD. IWMD are presently used to accomplish intrathecal drug infusion, deep brain stimulation, glucose monitoring, cardiac pacing, defibrillation, insulin delivery, and various additional diagnostic, checking, as well as therapeut functions [1][2][3]. A PHS naturally involves of sensors for physiological information gathering, actuators for therapy transfer, remote controllers for reconfiguration, and a hub for classification and examining the unprocessed health information. As the roles act by IWMD and PHS are repeatedly life-

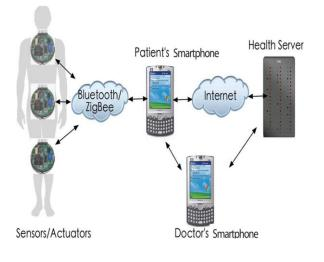


Fig.1.Generic construction of a personal healthcare system.

Critical, a little malfunction in their procedure is of highest concern. A continuous development in IWMD has been in the direction of upsurge purposeful complication, software programmability, and net connectivity. Although these improvements are desired from the lookout of the developments that they bring about in analytic efficiency and suitability to patients, they also plot to importantly intensification the danger of security weaknesses and malicious attacks [4]. Unluckily, the exact fitted power and size financial plans that are integral to IWMD fundamentally law out the usage of predictable security solutions such as cryptography. Inductive charging [5][6] proposals the probability of relaxing the energy restraints and avoiding the difficulties and costs connected with substituting batteries for medicinal implantations.

II. LITERATURE REVIEW

This segment introduces numerous existing answers against RF wireless outbreaks and discusses their merits and disadvantages. Cryptography is the finest method for securing the wireless communication network and preventing illegal admittance [7] [8]. It protect device integrity in addition to data confidentiality. Though, conventional cryptographic techniques, such as symmetric-and asymmetric-key cryptography, are not straight applicable as the difficult of distributing vitals to legitimate parties keep on a hindrance. example is, encryption avoids medical professionals from accessing the patient's health data in emergency Situations. a universal key may be preloaded in devices of the similar model that the ambulance staff can demand from the producer or patient's doctor in emergencies. Though, this scheme is inherently dangerous as attackers can determine the secret key of a particular model through side-channel attacks or by hacking into the doctor's computer. Another direct key-distribution explanation is to ask patients to transfer cards or bracelets imprinted with the undisclosed keys of their devices [9] [10] [11]. On the way to prevent the imprints from being lost or damaged, the keys could be printed into the patient's skin using ultraviolet- ink micropigmentation [12]. These "tattoos" only become visible under ultraviolet light, which is how the ambulance staff can find the keys and access the devices. To some extent, this approach protects the patient from close-range attacks as well, although the attacker may be in nearby proximity, it is unlikely that the attacker can boost up the patient's sleeves while shining ultraviolet light without rising suspicion. IMDGuardian [13] is a cryptographic arrangement for implantable cardiac devices. It uses the patient's electrocardiography indications for key withdrawal so that no pre-distributed secrets are required and rekeying is informal. Though, attackers may be capable to extract the key through physical contact with the patient. Cryptographic techniques cannot defend IWMD against DOS attacks that repetitively request communication with the IWMD. On the way to preserve battery power, the verification of incoming requests can be offloaded to a trusted external device. One such device. called Communication Cloaker, is described in [14]. Unlike IWMD, the external device can be easily recharged.

Alternative external device, a personal base station called the "Shield," is described in [15]. The shield efforts as a dispatch between the IWMD and external programmer. It is designed to obtain and jam the IWMD messages at the similar time, consequently that others cannot decode them. The shield can protect against both close-range and extended range wireless outbreaks. In our defense structure, the lively reaction of jamming and usage of an exterior device are comparable to the strategy of the shield. Though, unlike the shield, MedMon passively monitors the communication and only obstructs when an anomaly is identified. Even though the shield may work healthy for PHS involving of an implantable medical device (IMD) and an external programmer, it does not outfit PHS in which IWMD communicate with each other, for the reason that changes must be completed to any device that needs to communicate with the IWMD under safeguard .On the other hand, MedMon does not necessitate any modification in existing communication protocols, therefore needs no change in further devices in the PHS .On the other hand, controlling the communication variety is a simple and intuitive way of limiting wireless outbreaks. A radio frequency identification (RFID)based channel amongst medical devices and external controllers is often proposed in this context.

III. PROPOSED SYSTEM

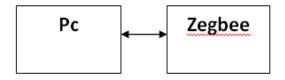


Fig.2: Master

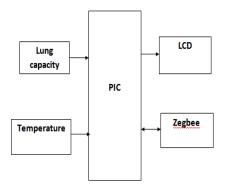


Fig.3:Slave1




Fig.4:Hardware setup for slave1

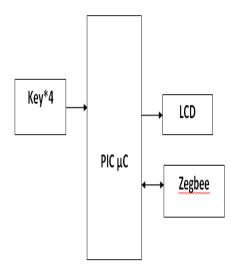


Fig.4: Anomaly node




Fig.5:Hardware setup for anomaly node

In our project we are showing that the Slave is acting as Master as well as slave configuration to cause anomaly in the network. As slave it receives the data from master and sends false reading to master which can cause Issues since the master diagnosis will be inaccurate since false data is being fed to the Master via Anomalous Node.

Here we are detecting anomalous transmission (when the anomaly node is in Slave mode):

• TOA: If a broadcast is planned to happen at exact points in time, the happening of the broadcast at a non-scheduled time expose an anomaly.


• Security (Password based anomaly): If a program is planned to occur infrequently at certain time interval, early entrance of the transmit signal is known as an anomaly.

Here we are designing our own Lung capacity sensor which will give us digital readings which are corresponding to the Analogue lung capacity meters present today in market. For this we are designing a Pipe with 10 cm length and 10 cm Diameter. The Pressure sensor is placed at the one end of the tube (to monitor the air pressure inside the pipe). From the other end the user has to blow the air inside the pipe with full force for a stipulated amount of time say 20 seconds. Once the time is over the μ C will read the pressure reading from sensor after converting it into digital format using inbuilt 10 bit ADC.

Then the μC will compare the pressure reading with a carefully prepared Look Up table and according to the patient's data (Such as age, Male/ female etc. . .) will analyze the lung capacity and display on LCD for further analysis.

IV. RESULT

It gives the details about patient.like name,age,Height,gender etc.timer count is also generated.the result shows daywise report.Lung pressure capacity is also shown.,signal straingth and status are shown.



V. ADVANTAGES

- 1. Efficient detection of anomaly
- 2. Energy efficient security protocol
- 3. Longer Network life

VI. CONCLUSION

From the above results we can conclude that we were successful in monitoring the patient using wearable body sensors. Also we are detecting and eliminating the anomaly which can Aid the doctors to diagnose the patient and help in speedy recovery.

FUTURE WORK

- 1. We can add more slaves
- 2. We can increase the range of communication

REFERENCES

- D. Arney, K. Venkatasubramanian, O. Sokolsky, and I. Lee, "Biomedical devices and systems security," in *Proc. IEEE Int. Conf. Engineering in Medicine and Biology Soc.*, Sep. 2011, pp. 2376–2379.
- [2] M. Ahmadi and G. Jullien, "A wirelessimplantable microsystem for continuous blood glucose monitoring," *IEEE Trans. Biomed. Circuits Syst.*, vol. 3, no. 3, pp. 169–180, Jun. 2009.

- [3] A. Csavoy, G. Molnar, and T. Denison, "Creating support circuits for the nervous system: Considerations for brain-machine interfacing," in *Proc. Int. Symp. Very Large Scale Integration Circuits*, Jun. 2009, pp.4–7.
- [4] R. Sarpeshkar, W. Wattanapanitch, S. K. Arfin, B. I. Rapoport, S. Mandal, M. W. Baker, M. S. Fee, S. Musallam, and R. A. Andersen, "Lowpower circuits for brain-machine interfaces," *IEEE Trans.Biomed. Circuits Syst.*, vol. 2, no. 3, pp. 173–183, Sep. 2008.
- [5] P. Si, A. Hu, S. Malpas, and D. Budgett, "Afrequency controlmethod for regulating wireless power to implantable devices," *IEEE Trans. Biomed. Circuits Syst.*, vol. 2, no. 1, pp. 22–29, Mar. 2008.
- [6] S.-Y. Lee, C.-J. Cheng, and M.-C. Liang, "A lowpower bidirectional telemetry device with a nearfield charging feature for a cardiac microstimulator," *IEEE Trans. Biomed. Circuits Syst.*, vol. 5, no. 4, pp.357–367, Aug. 2011.
- [7] A. RamRakhyani, S. Mirabbasi, and M. Chiao, "Design and optimization of resonance-based efficient wireless power delivery systems for biomedical implants," *IEEE Trans. Biomed. Circuits Syst.*, vol. 5, no. 1, pp. 48–63, Feb. 2011.
- [8] D. Halperin, T. Heydt-Benjamin, B. Ransford, S. Clark, B. Defend, W. Morgan, K. Fu, T. Kohno, and W. Maisel, "Pacemakers and implantable cardiac defibrillators: Software radio attacks and zero-power defenses," in *Proc. IEEE Symp. Security and Privacy*, May 2008, pp.129–142.
- [9] C. Li, A. Raghunathan, and N. K. Jha, "Hijacking an insulin pump:
- Security attacks and defenses for a diabetes therapy system," in *Proc.IEEE Int. Conf. e-Health Networking, Applications and Services,* Jun.2011.
- [10] C. Purvis, Implantable Medical Devices: Hacks and Countermeasures, Aug. 2011 [Online]. Available: http://www.securitymanagement.com/news

 [11] S. Schechter, Security That isMeant to be Skin Deep: Using Ultraviolet Micropigmentation to Store Emergency-Access Keys for Implantable Medical Devices, Microsoft Research, Tech.

- Rep. MSR-TR-2010-33, Apr. 2010.
 [12] F. Xu, Z. Qin, C. Tan, B. Wang, and Q. Li, "IMDGuard: Securing implantable medical devices with the external wearable guardian,"in *Proc. IEEE Int. Conf. Computer Communications*, Apr. 2011, pp.1862–1870.
- [13] T. Denning, K. Fu, and T. Kohno, "Absence makes the heart growfonder: New directions for

implantable medical device security," in *Proc. Conf. Hot Topics in Security*, Jul. 2008, pp. 1–7.

- [14] S. Gollakota, H. Hassanieh, B. Ransford, D. Katabi, and K. Fu, "They can hear your heartbeats: Non-invasive security for implantable medical devices," in *Proc. ACMConf. Special Interest Group on Data Communication*, Aug. 2011.
- [15] C. Israel and S. Barold, "Pacemaker systems as implantable cardiac rhythm monitors," *Amer. J. Cardiol.*, vol. 88, no. 4, pp. 442–445, Aug.2001.